# Coverage Report

January 2018



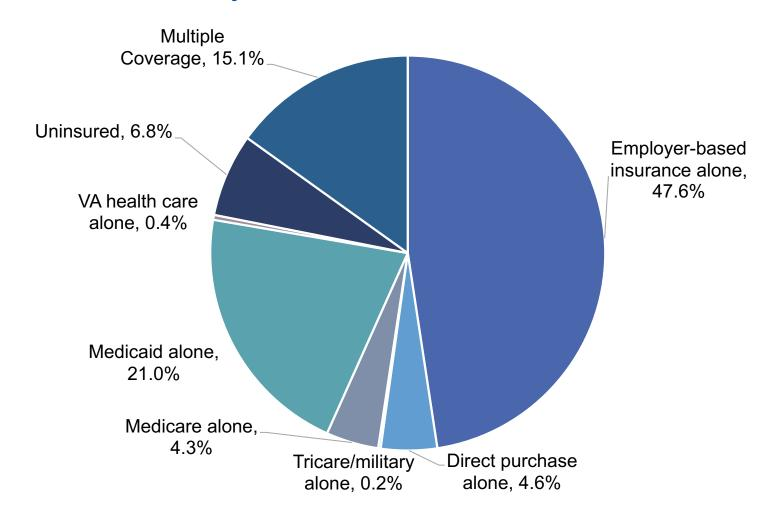
Data prepared by the University of Wisconsin Population Health Institute

## **Highlights** October – December 2017

- About a third of Milwaukee County residents (32.9%), and half of all children (46.3%), are enrolled in a Medicaid program.
- BadgerCare Plus child enrollment had an increase since September 2017.
- BadgerCare Plus Childless Adult coverage is down since its peak in March 2015 with 56,690 childless adults enrolled. As of December 2017, 48,329 childless adults are enrolled in BadgerCare Plus in Milwaukee County. This enrollment is up since September 2017.
- Approximately 6.8% of the Milwaukee County population are uninsured representing approximately 63,338 people.
- Approximately 66% of the people who are uninsured are below 200% of the federal poverty level; 45% of whom are below 138% of the federal poverty level.
- 70% of people who are uninsured in Milwaukee County are employed

### **Sources of Health Insurance**

### Milwaukee County



Multiple coverage = any combination of more than one coverage type, including Medicaid w/Medicare

# Milwaukee Enrollment Network

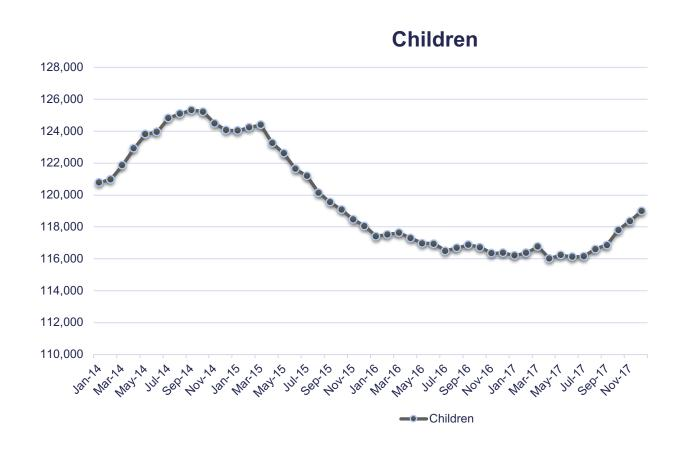
# **Medicaid / BadgerCare Enrollment**

### Milwaukee County, December 2017

	# Covered in Milwaukee County	% of Milwaukee County Population	# Covered in Wisconsin	% of State Population
BadgerCare Children	118,988	46.3% (of all children)	415,803	28.9% (of all children)
BadgerCare Parents and Caretakers	39,488	6.6% (of all adults)	139,960	4.1% (of all adults)
BadgerCare Childless Adults	48,329	8.1% (of all adults)	147,766	4.3% (of all adults)
Other BadgerCare — Pregnant Women, Youths Existing Foster Care, Income Extensions, Express Enroll	23,324		80,061	
Total BadgerCare	230,129	24.2%	783,590	13.5%
Elderly/Blind/Disabled	66,632		222,612	
Other Coverage	16,471		178,651	
Total Medicaid	313,232	32.9%	1,184,853	20.5%

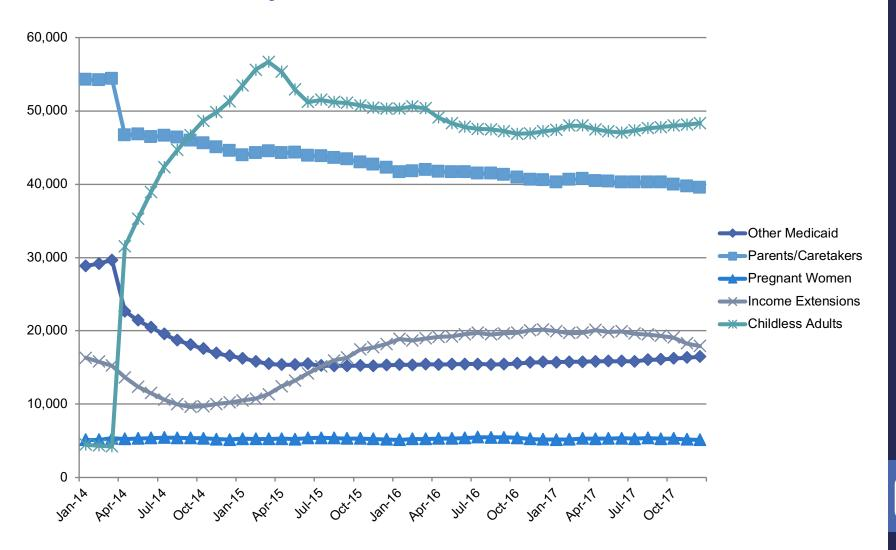
# **Medicaid / BadgerCare Trends**

### Milwaukee County, March 2014 to December 2017



# Medicaid / BadgerCare Trends

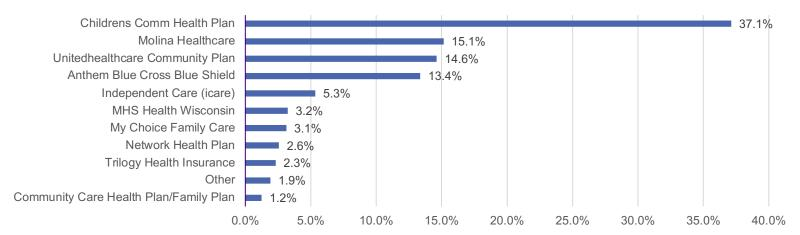
Milwaukee County, March 2014 to December 2017



### **Medicaid HMO Enrollment**

### Milwaukee County, December 2017

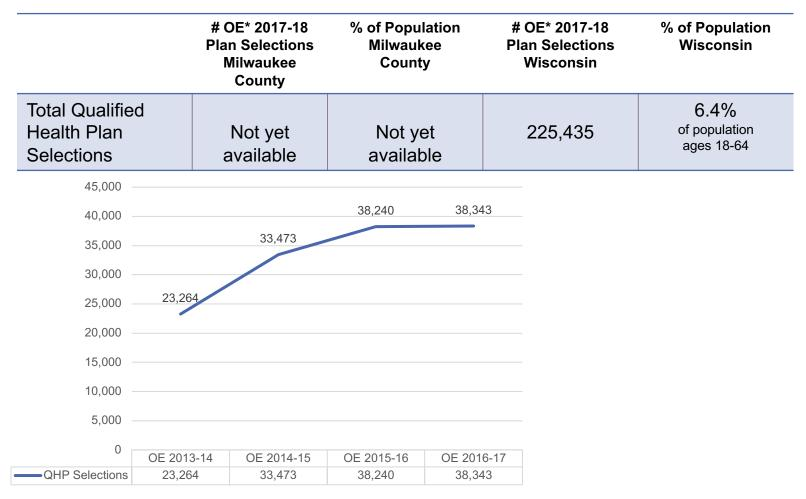
Distribution of BadgerCare Plus Enrollment, December 2017



	BadgerCare		SSI		Family Care		All	
						% of all	Dec 2017	% of
Dec-17	# enrolled	% of all BC	# enrolled	% of all SSI	# enrolled	Family Care	Total	enrollments
Anthem Blue Cross Blue Shield	31,783	15.0%	667	4.3%			32,450	13.4%
Community Care Health Plan/Family Plan					3,005	28.4%	3,005	1.2%
Childrens Comm Health Plan	90,153	42.5%					90,153	37.1%
Independent Care (icare)	7,705	3.6%	5,279	34.1%			12,984	5.3%
MHS Health Wisconsin	6,571	3.1%	1,291	8.3%			7,862	3.2%
Molina Healthcare	35,695	16.8%	1,087	7.0%			36,782	15.1%
My Choice Family Care					7,589	71.6%	7,589	3.1%
Network Health Plan	5,691	2.7%	548	3.5%			6,239	2.6%
Trilogy Health Insurance	5,625	2.7%					5,625	2.3%
Unitedhealthcare Community Plan	28,917	13.6%	6,592	42.6%			35,509	14.6%
Other							4,665	1.9%
Total	212,140	100%	15,464	100%	10,594	100%	242,863	100%

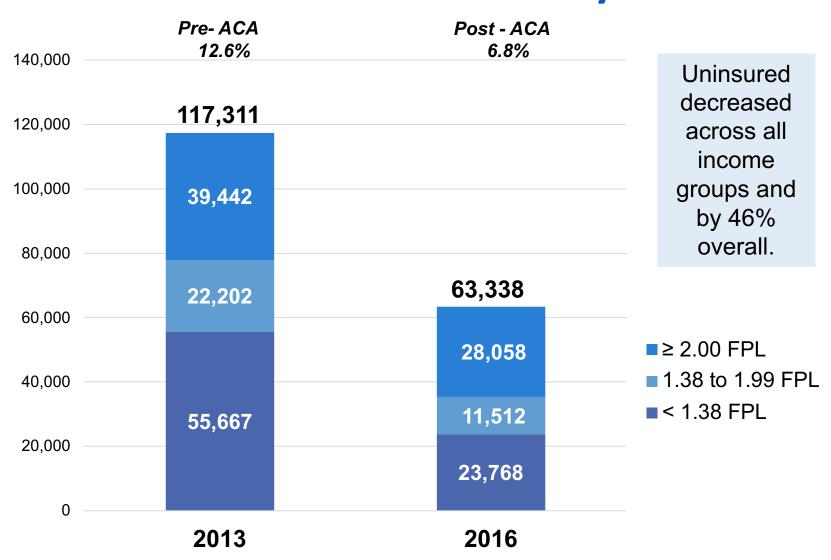
# **Marketplace Enrollment**

### Milwaukee County, March 2017



### 9

# **Uninsured in Milwaukee County**



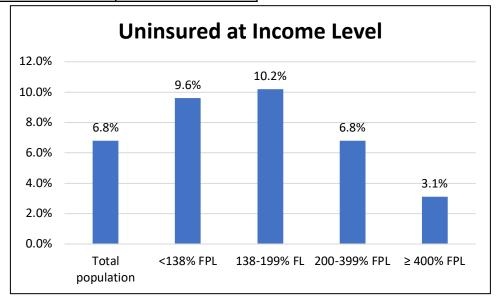
Source: U.S. Census, American Community Survey (ACS) 2013, 2016

# **Uninsured in Milwaukee County**

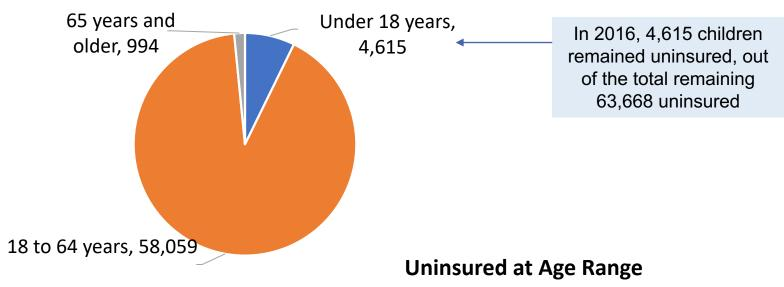
Uninsured Milwaukee County Residents for Whom Poverty Status is Determined

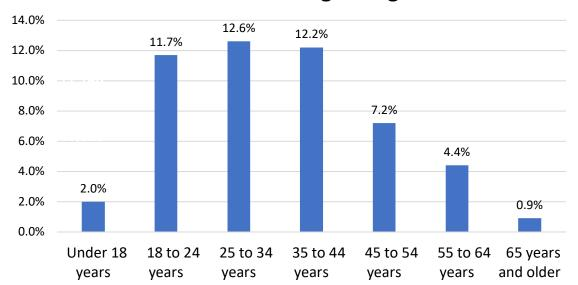
Detail 2015 Uninsured	Percent Uninsured in Each Income Category	Number of Uninsured	Percent of all Uninsured
<138% FPL	9.6%	23,768	45.3%
138-199% FPL	10.2%	11,512	21.3%
>200% FPL	4.9%	28,058	33.4%
Total Population	6.8%	63,338	100%

Persons below 200% FPL account for two-thirds of all uninsured in Milwaukee County and are most likely to be uninsured.

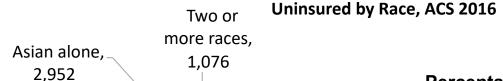


# **Uninsured in Milwaukee County**





# **Uninsured in Milwaukee County**





**American** 

Black or African

American alone, 17,295

### Percentage of Uninsured who are employed

Uninsured (non-institutionalized population)	59,053	
Employed Uninsured	41,207	
Uninsured who are employed	70%	

# Percentage of Uninsured within each Race/Ethnicity

